



# **Draft Responses Report**

Company Name: Baiada Pty Limited

Trading As:

ABN:

47000426808

### Your Draft APCO Annual Report Response

Below are your organisation's answers to the APCO Annual Report questions. Use this document to review your responses before submission by 31 March.

Criteria 1 **Governance & Strategy** Does your organisation have a documented strategy that includes goals (objectives) and ● Yes ○ No targets for packaging sustainability that addresses the Sustainable Packaging Guidelines (SPGs) or equivalent? Does your organisation's strategy include a commitment to achieving the 2025 National ● Yes ○ No Packaging Targets? Is this strategy integrated within your business processes and has it been approved by an ○Yes ●No executive or board of directors? Do you regularly communicate and promote packaging sustainability objectives and ● Yes ○ No targets within your organisation? Do you regularly engage or communicate with external stakeholders (suppliers, final ●Yes ○No consumers, community groups etc.) about the environmental impacts of your packaging? Do you actively participate in any other initatives to promote packaging sustainability ● Yes ○ No outside of your organisation?

Supporting Evidence

Participation in the APCO working group

DISCLAIMER: All rights reserved. No part of this document may be reproduced in any material form or transmitted to any other person without the prior written permission of the Australian Packaging Covenant Organisation Ltd. (APCO) except as permitted under the Copyright Act 1968 (Cth) (as amended) or unless expressly permitted in writing by APCO and all authorised material must at all times be acknowledged.

#### Contact

A: Suite 1102, Level 11, 55 Clarence Street, Sydney, NSW, 2000 E: apco@apco.org.au





Criteria 2

#### Design & Procurement

How many of your 1633 SKUs have had their packaging reviewed against the Sustainable Packaging Guidelines (or equivalent) in the last 5 years?	1633		
Please indicate the accuracy of this response.	Medium		
Do you require your suppliers to use the Sustainable Packaging Guidelines (SPGs) or equivalent for your packaging?	●Yes ○No ○N/A		
Please tell us about any positive outcomes from your packaging reviews.			
Maintains business focus on packaging			
Do you believe applying the SPGs delivers business value to your organisation?	●Yes ○No		

Which of the following Sustainable Packaging Principles have been considered in reviews of your organisation's packaging against the Sustainable Packaging Guidelines (SPGs)?

Design for recovery	●Yes ○No
Optimise material efficiency	●Yes ○No
Design to reduce product waste	●Yes ○No
Eliminate hazardous materials	●Yes ○No
Use of renewable materials	●Yes ○No
Use recycled materials	●Yes ○No
Design to minimise litter	●Yes ○No
Design for transport efficiency	•Yes ONo
Design for accessibility	•Yes ONo
Provide consumer information on environmental sustainability	●Yes ○No



APCO 2022 Draft Responses Report	Page 3/15
How many of the 1633 SKUs have packaging that has been optimised for material efficiency in the last 5 years?	1213
Please indicate the accuracy of this response.	Low

If yes, please tell us about any material savings you have made.

#### Supporting Evidence

$\sim$		•	-
( )	rite	eria	12
$\sim$	1100		<i>د</i> י

#### **Recycled Content**

Do you have a policy or procedure to buy products and/or packaging made from recycled materials?

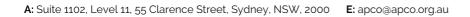
●Yes ○No

Which of the following products that you either purchase or sell contain recycled materials?

- Primary packaging that you use to sell your products
- Secondary packaging that you use to sell your products
- Tertiary Packaging that you use to sell your packaging
- O Your products
- Other items which you purchase
  (e.g. office stationary & supplies, building materials such a bollards etc.)
- O None of the above

How many 1633 SKUs has at least some packaging that is made from recycled material?

249













Please indicate the accuracy of this response.

If you do not currently use recycled materials in any of your packaging, please indicate why:

- Cannot find a supplier who provides recycled materials
- O We cannot use recycled materials in contact with our product
- O Cost is prohibitive
- O Other (please specify)

#### Please specify

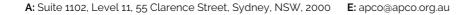
None of the above

#### Supporting Evidence

Criteria 4

#### Recoverability

How many of your 1633 SKUs have all packaging components that are recoverable (i.e. recyclable or compostable) at end-of-life?	100
Please indicate the accuracy of this response.	Low
How many of your 1633 SKUs have separable components with mixed recoverability at end-of-life? (e.g. a jar that is recyclable with a lid that is not recyclable)	1200
Please indicate the accuracy of this response.	Low





A	PCO 2022 Draft Responses Report	Page 6/15					
	w many of your 1633 SKUs have been assessed in the Packaging Recyclability luation Portal (PREP)?	94					
lf yo	ou use compostable packaging, please indicate the type(s) of compostable certification (	if any):					
0	Certified home compostable (AS5810)?						
0	Certified industrial compostable (AS4736)?						
0	Certified compostable to another certification (i.e. not AS5810 or AS4736)?						
0	Compostable (not certified)?						
•	None of the above						
	w many of your 1633 SKUs are not recoverable at end-of-life and must go to landfill? not recyclable or compostable)	333					
Ha	ve you investigated if there are any opportunities to use reusable packaging?	●Yes ○No					
-	es, how many of your 1633 SKUs have packaging for which all components are sable?	0					
Ple	ase give an indication on the accuracy of this response.	Medium					

Which of the following reusable business to business items did your organisation utilise during the previous 12 month period?

- Pallets
- Crates
- Drums
- Intermediate Bulk Containers (IBCs)
- O Other (please specify)

Please specify

### O None of the above



#### Tick all that apply - Was this reused:

2022

Internally (between your organisation's sites & facilities)?

Externally (with other organisations such as suppliers or customers)?

Pallets		Internal		External
Crates		Internal		External
Drums	0	Internal		External
Intermediate Bulk Containers (IBCs)	0	Internal		External
Other (specified above)	0	Internal	0	External

Does your organisation participate in any of the following closed-loop recovery programs/alternative collection systems for your packaging?

- O REDcycle
- O Terracycle
- O Container Deposit Scheme (CDS)
- O DrumMUSTER
- Other (please specify)
- Please specify

Label backing paper

• N/A (All our packaging is recovered through mainstream recovery systems)

O None of the above

#### Supporting Evidence





Medium

#### Criteria 5

Labelling

How many of your 1633 SKUs have labelling on-pack to inform the consumer of how to correctly dispose of the packaging? 94

Please indicate the accuracy of this response.

Which of the following labels does your company presently use?

- Australasian Recycling Label
- O Mobius Loop/Recycling symbol
- Tidy man
- O Written instructions
- O REDcycle logo
- $\bigcirc$  Other (please specify)

#### Please specify

#### Supporting Evidence







#### Criteria 6

#### **On-site Waste**

Tick which of the following packaging materials you have on-site recycling programs for:

- Paper/cardboard
- Soft plastics
- **Rigid plastics**
- Timber
- Ο Textiles
- Ο Glass
- Metals
- Ο Other (please specify)

#### Please specify

0	All materials have	ve recycling	programs

None of the above

Over the reporting period, how much of the waste your organisation generated on-site was diverted from landfill (was recycled, composted, reused or sent for energy recovery)?	89%
was alverted from tanante (was recycled, composited, redsed of some of energy recovery).	
Please indicate the accuracy of this response.	High

Which of the following facilities are included in the above waste data?

- Ο Offices
- Ο Warehouses
- Ο Stores
- **Manufacturing Facilities**
- Ο Other (please specify)





#### Please specify

O None of the above

#### Supporting Evidence

Criteria 7

#### **Problematic Materials**

Over the reporting period, which of the following activities did you undertake to help reduce the impact of litter?

- Conduct regular clean ups
- Participate in Business Clean Up Day
- Sponsor a clean up day
- O Undertook a litter education campaign
- O Other (please specify)

#### Please specify

#### None of the above



## 2022 Draft Responses Report

Please indicate which of the following problematic, unnecessary and single-use plastic packaging formats or materials your organisation has used over the last five years.

- Lightweight plastic shopping bags
- O Fragmentable (e.g. oxo-degradable) plastics
- O Expanded polystyrene (EPS) packaging for food and beverage service or retail fresh produce
- EPS loose fill packaging
- O Moulded EPS packaging for white/brown goods or electronics
- O Rigid polyvinyl chloride (PVC) packaging
- O Rigid polystyrene (PS) packaging
- O Opaque polyethylene terephthalate (PET) bottles
- Rigid plastic packaging with carbon black
- O None of the above

Please indicate which of the following problematic, unnecessary or single-use plastic packaging formats or materials your organisation is actively working to phase out?

- Lightweight plastic shopping bags
- O Fragmentable (e.g. oxo-degradable) plastics
- O Expanded polystyrene (EPS) packaging for food and beverage service or retail fresh produce
- EPS loose fill packaging
- O Moulded EPS packaging for white/brown goods or electronics
- O Rigid polyvinyl chloride (PVC) packaging
- O Rigid polystyrene (PS) packaging
- O Opaque polyethylene terephthalate (PET) bottles
- Rigid plastic packaging with carbon black
- None of the above

Have you successfully phased out any of the above packaging formats or materials in the last 5 years?

- O Lightweight plastic shopping bags
- O Fragmentable (e.g. oxo-degradable) plastics
- O Expanded polystyrene (EPS) packaging for food and beverage service or retail fresh produce
- O EPS loose fill packaging
- O Moulded EPS packaging for white/brown goods or electronics
- O Rigid polyvinyl chloride (PVC) packaging
- Rigid polystyrene (PS) packaging



- O Opaque polyethylene terephthalate (PET) bottles
- O Rigid plastic packaging with carbon black
- None of the above

#### Supporting Evidence

### **Packaging Metrics**

Please provide an indication of the accuracy level of your packaging metrics

Medium

APCO APCO

What packaging materials do you use?

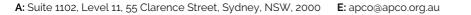
Aluminium, Timber, High Density Polyethylene (HPDE), Low-Density Polyethylene (LDPE), Polyethylene Terephthalate (PET), Polypropylene (PP), Other Plastics, Composites, Paper, Cardboard, Textiles.

## Aluminium

Total tonnes used	23	Average recycled content (%) (pre consumer)	76
Tonnes reusable packaging	0	Average recycled content (%) (post consumer)	0
Total single use packaging	23	Average recycled content (%) (unknown)	0

## Timber

Total tonnes used	496	Average recycled content (%) (pre consumer)	42
Tonnes reusable packaging	0	Average recycled content (%) (post consumer)	0
Total single use packaging	496	Average recycled content (%) (unknown)	42





# High Density Polyethylene (HPDE)

Total tonnes used	198	Average recycled content (%) (pre consumer)	50
Tonnes reusable packaging	0	Average recycled content (%) (post consumer)	0
Total single use packaging	198	Average recycled content (%) (unknown)	50

# Low-Density Polyethylene (LDPE)

Total tonnes used	3545	Average recycled content (%) (pre consumer)	ο
Tonnes reusable packaging	0	Average recycled content (%) (post consumer)	0
Total single use packaging	3545	Average recycled content (%) (unknown)	ο

## Polyethylene Terephthalate (PET)

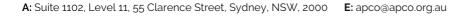
Total tonnes used	54	Average recycled content (%) (pre consumer)	0
Tonnes reusable packaging	0	Average recycled content (%) (post consumer)	0
Total single use packaging	54	Average recycled content (%) (unknown)	0

# Polypropylene (PP)

Total tonnes used	3042	Average recycled content (%) (pre consumer)	27
Tonnes reusable packaging	0	Average recycled content (%) (post consumer)	0
Total single use packaging	3042	Average recycled content (%) (unknown)	0

## **Other Plastics**

Total tonnes used	155	Average recycled content (%) (pre consumer)	0
Tonnes reusable packaging	0	Average recycled content (%) (post consumer)	0
Total single use packaging	155	Average recycled content (%) (unknown)	0







# Composites

Total tonnes used	12	Average recycled content (%) (pre consumer)	0
Tonnes reusable packaging	0	Average recycled content (%) (post consumer)	0
Total single use packaging	12	Average recycled content (%) (unknown)	0
Paper			
Total tonnes used	926	Average recycled content (%) (pre consumer)	0
Tonnes reusable packaging	0	Average recycled content (%) (post consumer)	0
Total single use packaging	926	Average recycled content (%) (unknown)	0
Cardboard			
Total tonnes used	19902	Average recycled content (%) (pre consumer)	70
Tonnes reusable packaging	ο	Average recycled content (%) (post consumer)	0
Total single use packaging	19902	Average recycled content (%) (unknown)	0
Textiles			
Total tonnes used	11	Average recycled content (%) (pre consumer)	0
Tonnes reusable packaging	0	Average recycled content (%) (post consumer)	0
Total single use packaging	11	Average recycled content (%) (unknown)	0





### **Additional Information**

#### No additional information

Describe initiatives, processes or practices that you have implemented during your chosen reporting period that have improved packaging sustainability

Describe any opportunities or constraints that affected performance within your chosen reporting period

Please use the space below to provide examples or case studies of exemplary packaging sustainability conducted by your organisation. The information provided in the boxes may be used directly in your public facing Annual Report and Action Plan. Submitted case studies might be used by APCO in the future to support other Members in achieving packaging sustainability.

